# KIP COVID-19 Brief

January 17-21, 2021

# **CASE TRENDS**

#### Michigan State Synopsis

7 day average as of 01/14/22

RATE OF NEW COVID-19 CASES PER 100,000

NUCLEIC ACID AMPLIFICATION TEST (NAAT) POSITIVITY RATE

NEW CONFIRMED COVID-19 HOSPITAL ADMISSIONS / 100 BEDS

RATE OF NEW COVID-19 DEATHS PER 100,000

COMMUNITY TRANSMISSION LEVEL

PEOPLE RECEIVED AT LEAST 1 DOSE

PEOPLE 5-11 RECEIVED AT LEAST 1 DOSE

PEOPLE 12+ RECEIVED AT LEAST 1 DOSE

PEOPLE FULLY VACCINATED

PEOPLE 12+ FULLY VACCINATED

PEOPLE 65+ RECEIVED BOOSTER

healthdata.gov

#### CHANGE FROM LAST WEEK PREVIOUS WEEK 1,296 +9% 32.4% +1.2% +6% 19.5 3.0 -35% HIGH TRANSMISSION

6,426,474 people 199,398 people

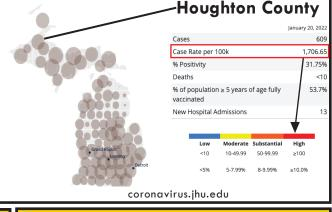
64.3% of total pop.

6,226,699 people

24.2% of 5-11 pop. 72.4% of 12+ pop.

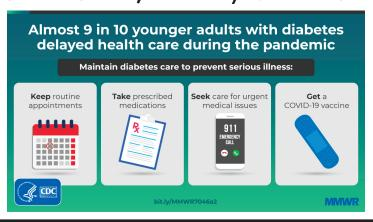
5,742,728 people 5,595,828 people 1,069,778 people 57.5% of total pop. 65.1% of 12+ pop.

70.0% of fully vaccinated 65+ pop.



### RESEARCH STUDY OF THE WEEK

Health Care Access and Use Among Adults with Diabetes During the COVID-19 Pandemic-United States, February-March 2021



## HOW TO FIND INFORMATION



7:00-8:00 PM EST Thursday Jan 27th, 2022















Check out these podcasts!




CIDRAP

OSTERHOLM

**UPDATE:** 

COVID-19

# PHYSICAL ACTIVITY



#### USEFUL RESOURCES

HealthData.gov











mtu.edu/health-research

To stay up-to-date on Michigan

Tech's response, visit: mtu.edu/flex/

#### **NEW TESTING HOURS AND LOCATION**

When: Monday-Thursday: 9AM - 1PM Friday: 9AM - 11:00 AM Where: Rozsa Center Basement

Free At-Home COVID-19 Tests: covidtest.gov **CLICK HERE**